GETTING STARTED:

Before you begin, have all components ready. In addition to the EarthBox® Replant Kit, you will also need:





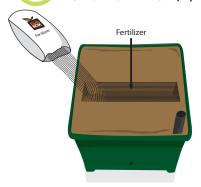


Plants

Peat-Based Growing Media

Scissors Water

Add New Dolomite (1) and Fertilizer (2)



Spread dolomite (1) evenly and mix into the growing media. Refer to the Placement Chart to determine where to create a trough and place fertilizer (2).



Refer to the Placement Chart to determine the number and location of plants. Cut the holes the same size as the root balls of your plants.



To replant, cut off the old plants at the cover line. Remove the mulch cover and discard.





Follow the recommended planting instructions that come with your plants or seeds. At this time ONLY, water around the base of each seedling.



Remove Old Fertilizer



Scrape off top layer of growing media, dig out any remaining roots, and remove residual fertilizer.



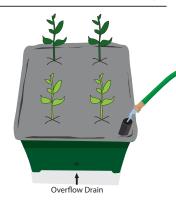
Place Mulch Cover on the EarthBox® Gardening System



Place a mulch cover over top of the system, securing the elastic around the edge. Place the black side facing up. If peak growing season temperatures consistently remain over 85° F, place cover with the white side up.



Fill Reservoir and Water Regularly

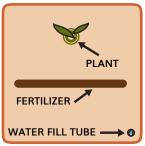


Use the fill tube to keep the reservoir full. You'll know its full when water flows from the overflow drain. Add water every few days when plants are young, and at least once every day as plants mature.

PLANT & FERTILIZER PLACEMENT CHART

Below are the recommended types and number of plants to place in each EarthBox® gardening system. For best results, choose one type to grow per system. Refer to the EarthBox® blog for more information.

Legend:



Plants not listed are not recommended for growing in the EarthBox® gardening system. This includes asparagus, potatoes, fruit trees, perennial flowers, and raspberries.



1 seedling

Eggplant, Groundcherry/Tomatillo, Tomato



2 seedlings

Artichokes, Gourds, Hot Peppers, Melons (Cantaloupe, Honeydew, Watermelon), Pumpkins, Summer Squash (Zucchini, Patty Pan, Yellow Squash), Winter Squash (Acorn, Butternut, Delicata, Spaghetti)





6 seedlings

Bok Choy, Brussels Sprouts, Broccoli, Cauliflower, Bush Beans (Green beans, Wax beans, Soy beans), Celery, Chard, Endive, Escarole, Greens (Collard, Mustard), Herbs, Jicama, Kale, Lettuce (Romaine, Iceberg), Okra, Radicchio, Rutabagas



8-12 seedlings

Annual flowers, Beets, Garlic, Leeks, Onions (Red, Yellow, White), Peas/Pole Beans, Salad Greens (Arugula, Frisee, Mesclun, Watercress), Turnips



20 seedlings

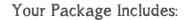
Carrots, Green Onions, Parsnips, Radishes, Shallots

©2021 Novelty Manufacturing Co. 1330 Loop Road, Lancaster, PA 17601



ROOT & VEG REPLANT KIT

INSTRUCTION MANUAL









1 lb. - Fertilizer (Standard 7-7-7 **OR** Organic 8-3-5)





2 - B/W Mulch Covers

